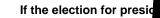
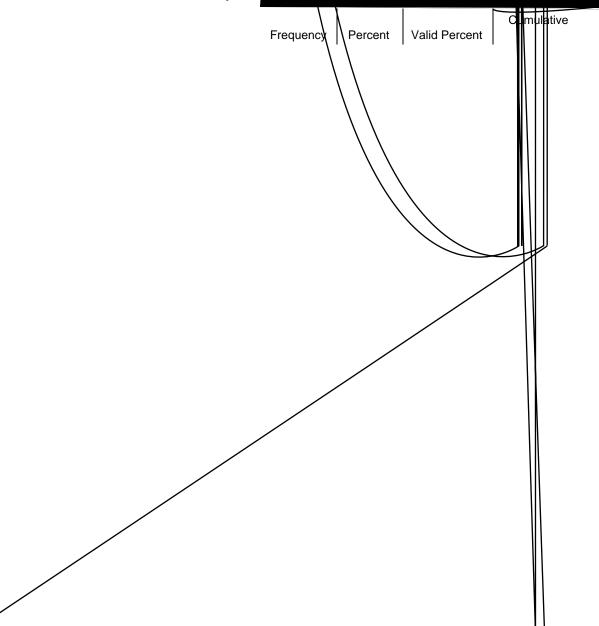
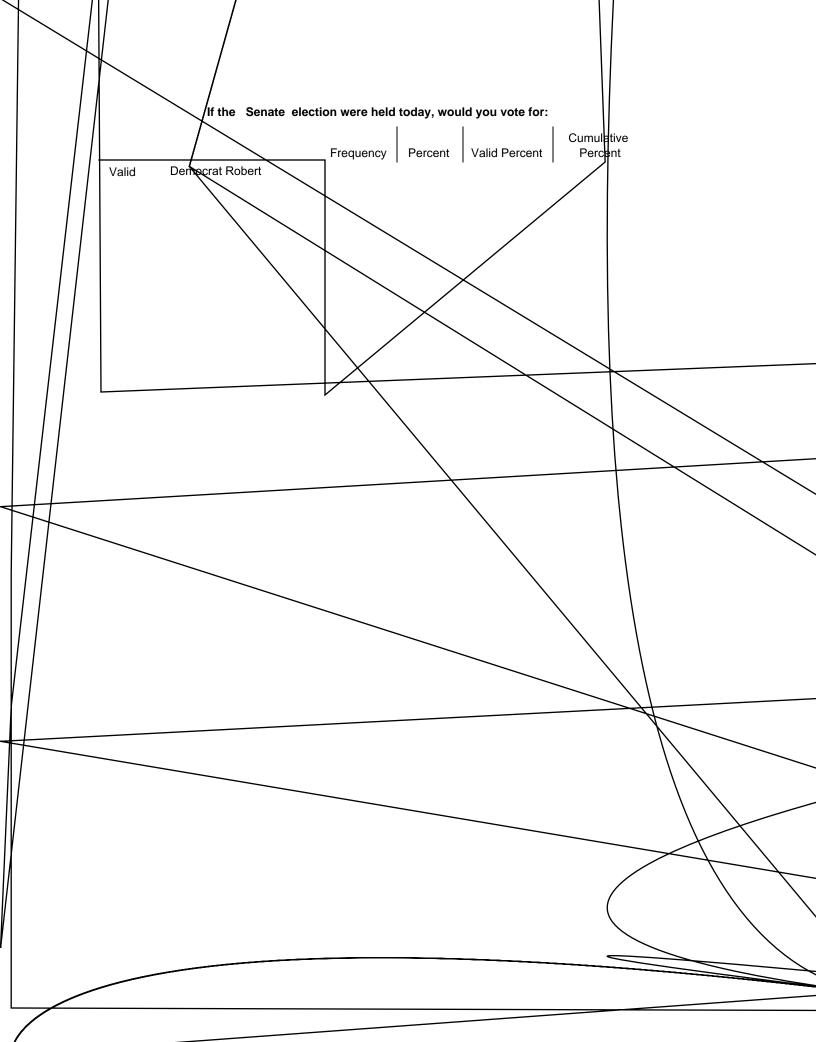
## Frequencies - Statewide 2012



Valid	Definiocrat Barack Obama	
	Lean Obama	
	Republican Mitt Romney	
	Lean Romney	
	SOMEONE ELSE	
	NOT SURE/DON'T KNOW	
	REFUSE	
	Total	

How would be our at





ValidLL 1-66dVRG 29775 660 Tm m 29775 6Tf 0.7S 34722 660 Tm m 25 6723643.42 89 1 13.75 672 140666

## Which of the following best describes your overall opinion of Joseph Kyrillos

Frequency	Percent	Valid Percent

		Frequency	Percent	Valid Percent	Cumulative Percent
Valid	Very favorable	255	31.4	33.2	33.2
	Somewhat favorable	168	20.7	21.9	55.1
	Somewhat unfavorable	115	14.2	15.0	70.1
	Very unfavorable	227	28.0	29.6	99.7
	NOT SURE/DON'T KNOW	2	.2	.3	100.0
	Total	767	94.6	100.0	
Missing	System	44	5.4		
Total		811	100.0		

## Would you say that your opinion of Governor Christie is:

How would you rate Governor Chris Christie;s job performance?

Frequency Percent Valid Percent